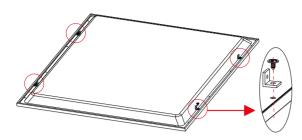
## Instructions

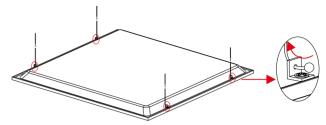
## **Backlite Series**

## Installation:

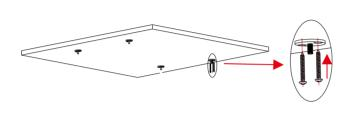
Method A: Suspending



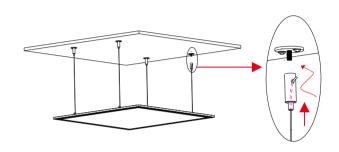
1.4pcs Type L bracket fixed on back of panel



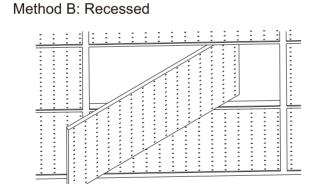
2.Put steel wire rope into bracket, fixed with panel light



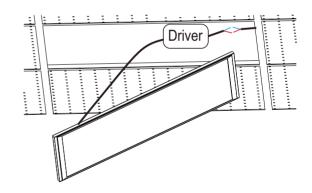
3. Fix flat washer on ceiling



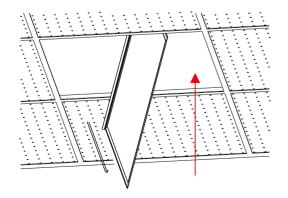
4. Steel wire rope though locker, then locker fixed with flat washer



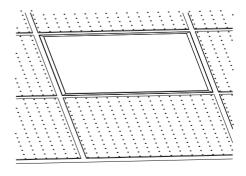
1. Take off the ceiling



2. Driver connected with home wire



3. Push panel into ceiling



4. Flat the panel, panel frame fixed on ceiling frame